

Thank you for visiting my account and for your recent download.

I hope this Free preschool letter of the week (Nn) meets your expectations and needs. It saves you time and is super helpful and entertaining for your students.

If you have any questions or suggestions or notice an error, please email me at anna@learngrowaspire.com so I can make it right.

Thank you so much for your support.

Anna

Terms of use

These worksheets are intended for personal use. Please do not sell, copy or redistribute.

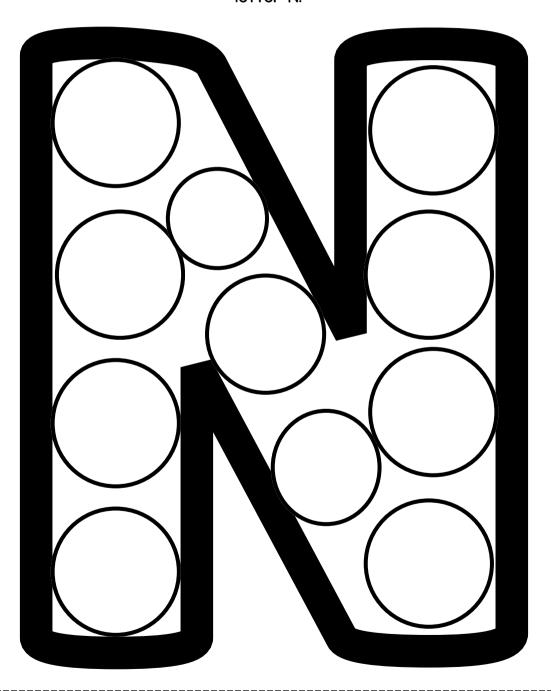
Stay Connected For Exclusive Printables!

Subscribe to my email list to be notified when I add new resources and receive FREE exclusive printables and more!



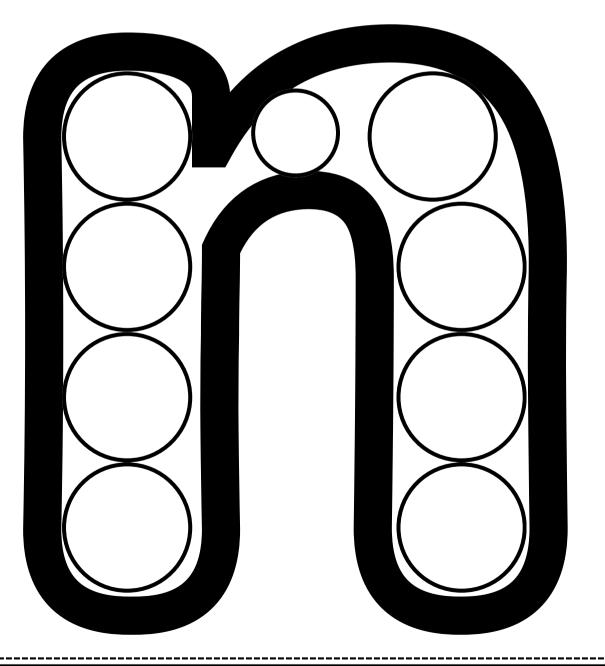
## **LETTER DOT MAT**

Directions: Use a bingo dabber to dot the circles to fill in the uppercase letter  ${\sf N}.$ 




## **LETTER DOT MAT**

Directions: Use a bingo dabber to dot the circles to fill in the lowercase letter n.



## **LETTER DAB A DOT!**

Directions: Use a bingo dabber to dot all the letters Nn.




Name:					
T	RAC	CE T		TE	R
 			Nn.		

(Wlearngrowaspire.com

_	
\ \ \	Name:
	LETTER DAB A DOT!
	Directions: Use a bingo dabber to dot all the letters Nn.
	is for nest.
(	N $n$ $h$ $N$


Directions: Read and color the things that begin with the letter Nn.



is for




net




nut



Name: Directions: Read and color the things that begin with the letter Nn. is for 0 Narwhal notebook nose





Name:	
LETTER N	
Directions: Cut along the letter n.	
_	
J, I	
ı 	